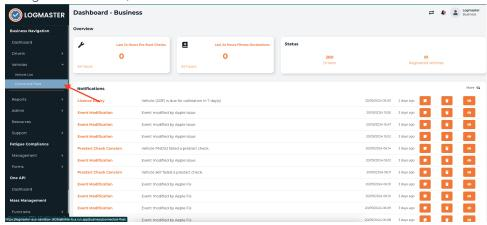
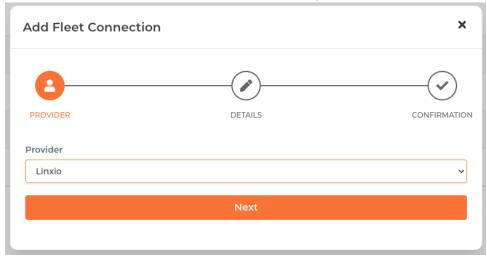
Linxio - Connected Fleets Setup

18/02/2025 9:26 am AEDT

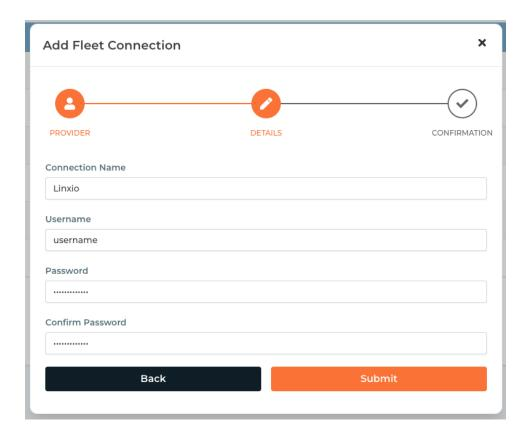
- 1. Create/Register an account with Linxio
- 2. Once an account is created, you should be provided with a username, password.
- 3. Navigate to Logmaster's portal
- 4. Navigate to Vehicles/Connected Fleet from the side menu



5. Click on the "Add" button, and select "Linxio" as the provider.



6. Key in the information obtained from **step 2.** Connection Name can be of your choice.



7. Click on "Submit" and you should be good to go.

